

The BA488C is an intrinsically safe instrument that can display text and simple graphics in a hazardous area. Incorporating six push buttons and two solid state outputs, the BA488C is a low cost operator interface ideal for simple machine and process control applications. Incorporating Modbus RTU, BEKA and Legacy protocol the instrument may be used for new installations or to upgrade existing intrinsically safe systems.

Data and power are supplied via a 2 wire serial data link from a galvanic isolator in the safe area. Two isolators are available, the BA201 has RS232 and RS485 safe area ports and the MTL5051 can be configured with an RS232 or an RS422 port. Both isolators can power and communicate with one or two BA484D serial text displays. Using a 3 wire system, the BA201 can power and communicate with up to four serial text displays.

The high contrast liquid crystal display incorporates a green backlight that is powered by the serial data link enabling the display to be read in all lighting conditions from full sunlight to total darkness.

Six push buttons which may be used for operator acknowledgments or controls are included on the instrument front panel. If larger industrial switches are required, these may be connected to the text display rear terminals. When activated, the front panel push-buttons are automatically disabled.

Two isolated switch outputs, which are controlled via the serial data link, comply with the requirements for simple apparatus and may be used to switch almost any certified intrinsically safe device such as a sounder, beacon or a valve.

Eleven selectable standard screen formats display one, two, three, four or eight variables, with units of measurement, tag descriptions and bargraphs on some screens. The use of a standard display screen format greatly simplifies system design.

The BA488C is a Modbus RTU slave that can display up to eight process variables together with units of measurement and tag descriptions. When used with one of the eleven standard screen formats, no programming is required apart from setting the BA488C communication parameters and writing each Modbus variable into the BA488C Modbus register address map. If a custom screen layout is required in a Modbus system this can be constructed using the BEKA protocol.

BEKA protocol enables custom screen formats to be designed and stored in non-volatile memory using a wide selection of lines, boxes, bargraphs and fonts. Although screens can be manually designed, free BEKA ScreenWriter software which will run on a PC simplifies the process.

Legacy protocol enables the BA488C to replace an MTL644 to provide ATEX certification and a display backlight. No software or galvanic isolator changes are required and the BA488C will fit into the existing panel cut-out.

ATEX, FM, cFM & IECEx intrinsic safety certification allows installation in all gas hazardous areas. Both solid state outputs comply with the requirements for simple apparatus and may be used to switch almost any certified intrinsically safe device such as a sounder, beacon or a valve.

Scripts are a sequence of commands, downloaded to and stored in non-volatile memory by the BA488C text display, that can be executed by the instrument without intervention from the host. For example a routine may be written to monitor the instruments push buttons and to change the displayed screen or variable depending upon which button has been operated.

Pattern matching is a powerful feature which allows the BA488C to capture and display data contained in a proprietary ASCII serial string, such as that from a weighing system or barcode reader primarily intended for printing.

The front panel of the BA488C has IP66 protection and a neoprene gasket seals the joint between the text display and the panel, making it suitable for use in areas that will be hosed.

To simplify system design the instruction manual is supplemented by comprehensive Modbus and programming guides plus a free instrument simulator which will run on a PC. All are available from the BEKA sales office or may be downloaded from www.beka.co.uk

BA488C Modbus RTU display Serial Data display

Intrinsically safe for use in gas hazardous areas

- Intrinsically safe ATEX, FM, cFM & IECEx certified.
- High contrast display with backlight.
- Modbus RTU slave
- BEKA and Legacy protocols.
- 11 standard screen formats.
- Six operator push buttons & two switch outputs.
- IP66 front panel
- Free simulator and ScreenWriter software.
- 3 year guarantee

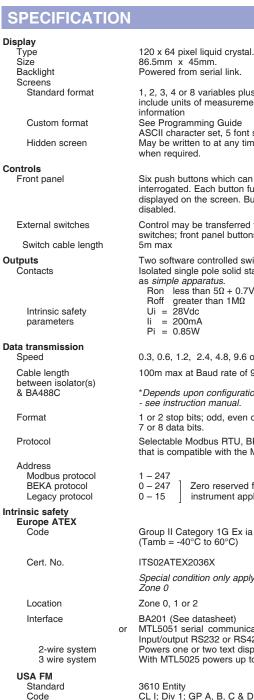
www.beka.co.uk/ba488c



BEKA associates Ltd. Old Charlton Rd. Hitchin, Hertfordshire, SG5 2DA, U.K. Tel. (01462) 438301 Fax (01462) 453971 e-mail sales@beka.co.uk www.beka.co.uk

SPECIFICATION

DIMENSIONS (mm)



File No

Standard Code

File No

Canada cFM File No

International IECEx Code

Cert. No

Environmental

Operating temp Storage temp Humidity Enclosure EMC Immunity

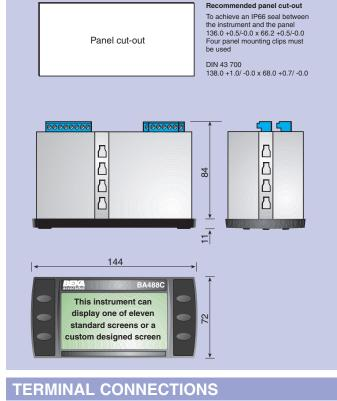
Emissions

0.7kg

Mechanical Terminals

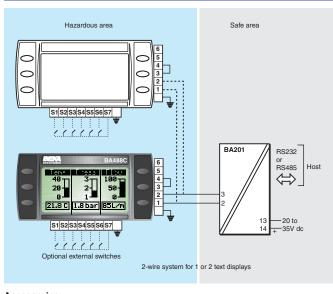
Weight

	86.5mm x 45mm. Powered from serial link.
	1, 2, 3, 4 or 8 variables plus bargraph can include units of measurement and tag information
	See Programming Guide ASCII character set, 5 font sizes. May be written to at any time and displayed when required.
	Six push buttons which can be software interrogated. Each button function may be displayed on the screen. Buttons may be disabled.
	Control may be transferred to six external switches; front panel buttons are inhibited. 5m max
	Two software controlled switch outputs. Isolated single pole solid state switch certified as simple apparatus. Ron less than $5\Omega + 0.7V$ Roff greater than $1M\Omega$ Ui = 28Vdc Ii = 200mA Pi = 0.85W
	0.3, 0.6, 1.2, 2.4, 4.8, 9.6 or 19.2k bps.*
	100m max at Baud rate of 9.6k bps*
	*Depends upon configuration & type of cable - see instruction manual.
	1 or 2 stop bits; odd, even or no parity bit;
	7 or 8 data bits. Selectable Modbus RTU, BEKA or Legacy that is compatible with the MTL643 & MTL644
	1 - 2470 - 2470 - 15Jero reserved for singleinstrument applications
	Group II Category 1G Ex ia IIC T5 Ga (Tamb = -40°C to 60°C)
	ITS02ATEX2036X
	Special condition only apply for installations in Zone 0
	Zone 0, 1 or 2
or	BA201 (See datasheet) MTL5051 serial communications isolator
	Input/output RS232 or RS422 Powers one or two text displays With MTL5025 powers up to four text displays
	3610 Entity CL I; Div 1; GP A, B, C & D T4 @ 60°C 3025514
	3611 Nonincendive CL I; Div 2; GP A, B, C & D T4 @ 60°C 3025514
	3032633C
	Group II Category 1G Ex ia IIC T5 Ga (Tamb = -40°C to 60°C)
	IECEx ITS 07.0021X
	Special condition only apply for installations in Zone 0
	-20 to 60°C (certified for use at -40°C) -40 to 85°C To 95% @ 40°C Front IP66, rear IP20
	Complies with EMC Directive 2014/30/EU No error for 10V/m field strength between
	150kHz and 1GHz. Complies with the requirements for Class B equipment
	Removable with screw clamp for 0.5 to 1.5mm ² cable.



S1 S2 S3 S4 S5 S6 S7 1 2 3 4 56 A1 A2 A3 A4 | Tx 4 1 Vsig Switch outputs

CONNECTION



Accessories Tag number

Modbus Guide Programming Guide Instrument simulator

IOW TO ORDER

Model number Accessories Tag strip Modbus Guide Programming Guide Instrument simulator **BEKA ScreenWriter**

Please specify BA488C Please specify if required Legend Serial Text Display - Modbus Guide Serial Text Display - Programming Guide Instrument simulator for personal computer Custom screen design aid for personal computer

Thermally printed strip on rear of instrument.

May be downloaded from www.beka.co.uk